



PS1105WA

Surface Mount Phototransistor/Dome Lenz Type

Features

| Package | Dome Lenz Type, Water clear epoxy |
|-----------------------------|---|
| Product features | Outer Dimension 3.2 x 1.6 x 1.85mm (L x W x H) Photo Current : 8.0mA TYP. (V_{CE}=5V,Ee=5mW/cm²) High Sensitivity Narrow Distribution Lead-free soldering compatible RoHS compliant |
| Peak Sensitivity Wavelength | 880nm |
| Half Intensity Angle | 45 deg. |
| Die materials | Si |
| Rank grouping parameter | Sorted by photo current per rank taping |
| Assembly method | Auto pick & place machine (Auto Mounter) |
| Soldering methods | Reflow soldering, and manual soldering XPlease refer to Soldering Conditions about soldering. |
| Taping and reel | 2,000pcs per reel in a 8mm width tape. (Standard) Reel diameter: ϕ 180mm |
| ESD | 2kV (HBM) |

Recommended Applications

Car Audio, Electric Household Appliances, OA/FA, PC/Peripheral Equipment, Other General Applications





Absolute Maximum Ratings

| Item | Symbol | Absolute Maximum Ratings | Unit |
|---------------------------|------------------|--------------------------|------|
| Collector Dissipation | Pc | 75 | mW |
| Collector-Emitter Voltage | V _{CEO} | 30 | V |
| Emitter-Collector Voltage | V _{ECO} | 5 | V |
| Collector Current | lc | 20 | mA |
| Operating Temperature | T _{opr} | -30~+85 | C |
| Storage Temperature | T _{stg} | -40~+90 | C |

Electro-Optical Characteristics

Ite m Symbol **Characteristics** Unit Conditions Min. 1.6 mΑ $V_{CE}=5V$, **Photo Current** TYP. lc 8 mA Ee=5mW/cm² ^{*1} Max. 19 mA V_{CE} =10V, Ic=2mA, **Response Time** tr/tf TYP. 8/9 μs $R_L = 100 \Omega$ Dark Current V_{CEO}=10V Max. 0.1 ICEO μA Peak Sensitivity Wavelength $V_{CE}=5V$ λp TYP. 880 nm $V_{CE}=5V$ Spatial Half Width Δθ TYP. 45 deg.

%1 Color temperature is 2,856K. Employs a standard tungsten lamp.

2009.3.24

(Ta=25°C)

(Ta=25℃)

PS1105WA

Surface Mount Phototransistor/Flat Lenz Type

Pb-free HEAT



(Ta=25°C)

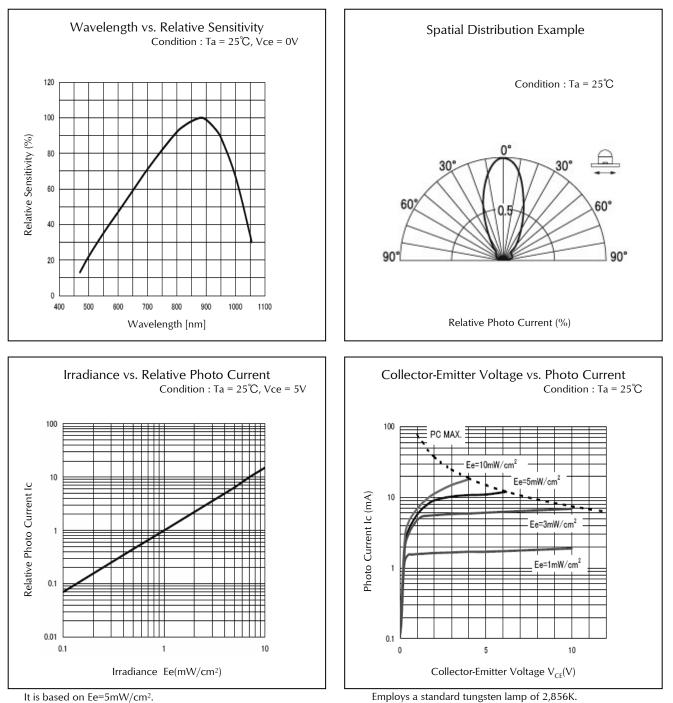
Photo Current Rank

| Rank | lc (1 | Condition | | |
|-------|-------|-----------|--|--|
| Kallk | MIN. | MAX. | Continuon | |
| A | 1.6 | 3.2 | | |
| В | 2.8 | 5.6 | | |
| С | 4.8 | 9.6 | $V_{CE} = 5V$ E e = 5mW/cm ² | |
| D | 8.4 | 16.8 | | |
| E | 14.4 | 19.0 | | |

*Please contact our sales staff concerning rank designation.

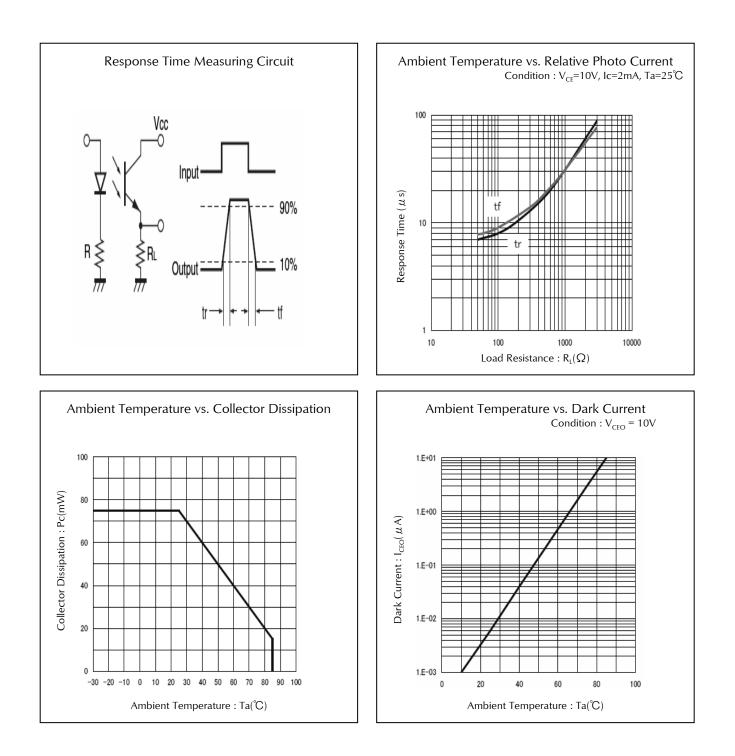


Technical Data





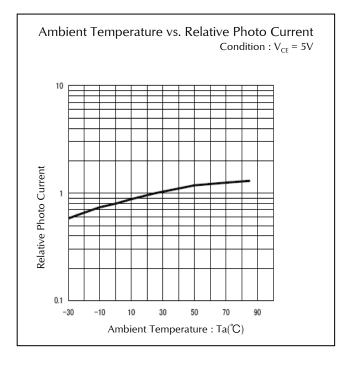
Technical Data







Technical Data

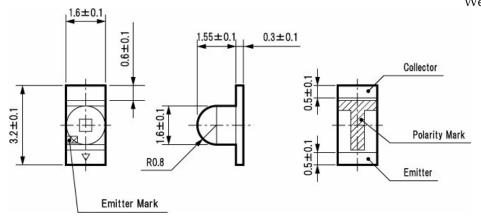




Pb-free HEAT PS1105WA Surface Mount Phototransistor/Flat Lenz Type

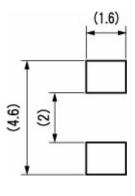
Package Dimensions

(Unit: mm) Weight: (7.80)mg



Recommended Soldering Pattern

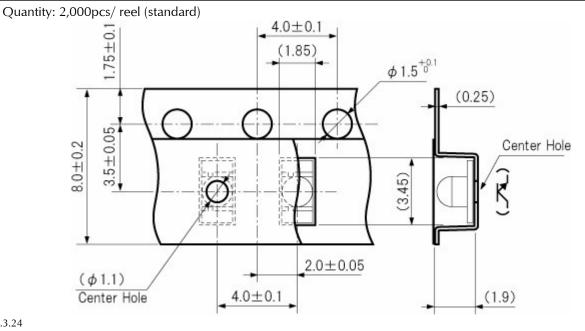
(Unit: mm)



Taping Specification

(Unit: mm)

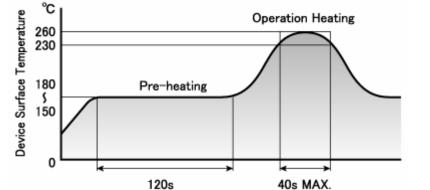
Page 7







Reflow Soldering Conditions



- 1) The above profile temperature gives the maximum temperature of the device resin surface. Please set the temperature so as to avoid exceeding this range.
- 2) Total times of reflow soldering process shall be no more than 2 times. When the second reflow soldering process is performed, intervals between the first and second reflow should be short as possible (while allowing some time for the component to return to normal temperature after the first reflow) in order to prevent the device from absorbing moisture.
- 3) Temperature fluctuation to the device during the pre-heating process shall be minimized.

Manual Soldering Conditions

| Iron tip temp. | 350 ℃ | (MAX.) (30 W Max.) |
|------------------------------|---------------|--------------------|
| Soldering time and frequency | 3 s 1 time | (MAX.) (MAX.) |



PS1105WA Pb-free HEAT

Surface Mount Phototransistor/Flat Lenz Type

Reliability Testing Result

| Reliability Testing Result | Applicable Standard | Testing Conditions | Duration | Failure |
|----------------------------------|---------------------------|---|------------------|---------|
| Room Temp. Operating Life | EIAJ ED- 4701/100(101) | Ta = 25°C, Pc = Maxium Rated Power Dissipation | 1 <i>,</i> 000 h | 0/16 |
| Resistance to Soldering Heat | EIAJ ED- 4701/300(301) | (Pretreatment) Individual standard (Reflow Soldering) Pre-heating 150°℃~180°C 120s Operating Heating 230°C Min. Peak temperature 260°C | Twice | 0/16 |
| Temperature Cycling | EIAJ ED- 4701/100(105) | Minimum Rated Storage Temperature(30min) ~Normal Temperature(15min) ~Maximum Rated Storage Temperature(30min) ~Normal Temperature(15min) | 5 cycles | 0/16 |
| Wet High Temp. Storage Life | EIAJ ED- 4701/100(103) | $T_a = 60 \pm 2^{\circ}C$, RH = 90 $\pm 5\%$ | 1 <i>,</i> 000 h | 0/16 |
| High Temp. Storage Life | EIAJ ED- 4701/200(201) | Ta = Maximum Rated Storage Temperature | 1,000 h | 0/16 |
| Low Temp. Storage Life | EIAJ ED- 4701/200(202) | Ta = Minimum Rated Storage Temperature | 1,000 h | 0/16 |
| Vibration, Variable Frequency | EIAJ ED- 4701/400(403) | 98.1m/s ² (10G), 100 ~ 2KHz sweep for 20min., XYZ each direction | 2 h | 0/16 |

Failure Criteria

| ltems | Symbols | Conditions | Failure criteria |
|---------------------|------------------|---|---|
| Photo Current | lc | EE Value of each product Irradiance of Photo Current V _{CE} Value of each product Collector-emitter Voltage of Photo Current | Testing Max. Value ≧Initial Value x 1.3 Testing Min. Value ≦ Initial Value x 0.7 |
| Dark Current | I _{CEO} | VCEO Value of each product Collector-emitter Voltage of Dark Current | Testing Max. Value ≧ Spec. Max. Value x 1.2 |
| Cosmetic Appearance | - | - | Occurrence of notable decoloration, deformation and cracking |



Special Notice to Customers Using the Products and Technical Information Shown in This Data Sheet

- 1) The technical information shown in the data sheets are limited to the typical characteristics and circuit examples of the referenced products. It does not constitute the warranting of industrial property nor the granting of any license.
- 2) For the purpose of product improvement, the specifications, characteristics and technical data described in the data sheets are subject to change without prior notice. Therefore it is recommended that the most updated specifications be used in your design.
- 3) When using the products described in the data sheets, please adhere to the maximum ratings for operating voltage, heat dissipation characteristics, and other precautions for use. We are not responsible for any damage which may occur if these specifications are exceeded.
- 4) The products that have been described to this catalog are manufactured so that they will be used for the electrical instrument of the benchmark (OA equipment, telecommunications equipment, AV machine, home appliance and measuring instrument).

The application of aircrafts, space borne application, transportation equipment, medical equipment and nuclear power control equipment, etc. needs a high reliability and safety, and the breakdown and the wrong operation might influence the life or the human body. Please consult us beforehand if you plan to use our product for the usages of aircrafts, space borne application, transportation equipment, medical equipment and nuclear power control equipment, etc. except OA equipment, telecommunications equipment, AV machine, home appliance and measuring instrument.

- 5) In order to export the products or technologies described in this data sheet which are under the "Foreign Exchange and Foreign Trade Control Law," it is necessary to first obtain an export permit from the Japanese government.
- 6) No part of this data sheet may be reprinted or reproduced without prior written permission from Stanley Electric Co., Ltd.
- 7) The most updated edition of this data sheet can be obtained from the address below: <u>http://www.stanley-components.com</u>